# **Aquaculture Production**





Title: Aquaculture production report 2007–2008

Author: Sheree Wiseman, Aquaculture Unit, Port Stephens Fisheries Institute

© State of New South Wales through NSW Department of Primary Industries 2009. You may copy, distribute, display, download and otherwise freely deal with this publication for any purpose, provided that you attribute the department as the owner. However, you must obtain permission if you wish to:

- charge others for access to the publication (other than at cost);
- include the publication in advertising or a product for sale;
- modify the publication; or
- re-publish the publication on a website.

You may freely link to the publication on the NSW Department of Primary Industries website.

For updates to this publication, check .http://www.dpi.nsw.gov.au/

Published by NSW Department of Primary Industries

ISSN 1444-840

Acknowledgements

Project Manager: Sheree Wiseman, Aquaculture Unit, Port Stephens Fisheries Institute

Data: Joyce Paterson, Jenny Batterham, Janine Sakker, Liz Alldritt, Raelene Atkinson

Tables & Graphs: Sheree Wiseman, Jenny Batterham, Janine Sakker

#### Disclaimer

Information presented in this publication is presented as a general representation of aquaculture production in NSW for the reporting period 1 July 2007 to 30 June 2008. All care has been taken to ensure the information is correct at the time of publication. NSW Department of Primary Industries does not guarantee the accuracy of the information provided by the permit holders.

This information should not be used in the development of business plans, investment proposals or other applications unless professional advice is sought.

File reference: INT06/34568

## Minister's message

It is my great pleasure to present the NSW Government's Aquaculture Production report for the 2007-2008 financial year.

The NSW aquaculture sector has established a reputation as a major contributor to high quality seafood production in NSW. The industry provides employment and contributes significantly to local and regional communities. It continues to promote ecologically sustainable farming practices through partnerships with the seafood industry, community groups and other stakeholders.

NSW total aquaculture production increased in value in 2007-2008 to \$51.5 million, representing a 4.6 percent increase from the previous year. The value of the Sydney rock oyster industry rose by 4.3 percent to \$36 million reflecting our most valuable industry.

Of particular note is that the Hawkesbury River is well on the road to regaining its historical position as a major oyster producing estuary in NSW following the devastating impact of QX oyster disease in 2004/5. In addition to cleaning the estuary of dead stock and redundant oyster cultivation material they have adopted new technology and are now growing disease resistant oysters. This positive result again reflects the enthusiasm and dedication from our Hawkesbury farmers.

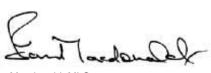
The NSW Oyster Industry Sustainable Aquaculture Strategy, a joint industry/government initiative, has also made inroads into raising the profile of the oyster industry and promoting initiatives to improve water quality in our estuaries. The Strategy received a commendation at the Premier's Public Sector Awards in late 2007.

Drought still continues to impact our land based sector. Despite this, production figures are still comparable to last financial year. Commercial hatchery production increased in value by \$735,348 (47.7 percent) and prawn farming by 8 percent to \$2.8 million.

A NSW Hatchery Quality Assurance Program was also introduced this financial year for hatcheries producing native freshwater fish for stocking of waterways. While mandatory for hatcheries participating in stocking programs it is also used to accredit other hatcheries that comply with hatchery best management practices.

I would like to thank all aquaculture farm operators who contributed to this report, as their on-going cooperation is invaluable. I look forward to watching the NSW aquaculture industry continue to thrive in the future.





Ian Macdonald, MLC NSW Minister for Primary Industries

#### Contents

| Table 1: Snapshot of Aquaculture Production for 2007/2008  |
|--|
| Table 2: Fish, Crustacean and Mollusc Production 2007/2008   |
| Table 3: Commercial Hatchery Production 2007/2008  |
| Figure A: Comparative Graph of Non-Oyster Aquaculture Production 4                                 |
| Oyster Production 5  |
| Table 4: Sydney Rock Oyster Production –2004/2005, 2005/2006, 2006/2007 and 2007/2008 by Estuary 5 |
| Table 5: Sydney Rock Oyster Sales by Estuary and Production Method 6                               |
| Table 6: Sydney Rock Oyster Sales by Market 10   |
| Table 7: Sydney Rock Oyster Sales by Production Method 10  |
| Table 8: Sydney Rock Oyster Sales by Permit Holders 11   |
| Figure B: Percentage of Oyster Permit Holders by Production Range 12                               |
| Table 9: Sydney Rock Oyster Sales by Estuary 13  |
| Figure C: Comparative Graphs: Sydney Rock Oyster (SRO) Production 14                               |
| Table 10: Pacific Oyster Sales from Port Stephens 15   |
| Table 11: Pacific Oyster Sales by Production Method 15   |
| Table 12: Pacific Oyster Sales by Market 15  |
| Figure D: Comparative Graphs – Pacific Oyster Production 16  |
| Table 13: Spat Production Value by Cultivation Method 17   |
| Table 14: Spat Sales by Estuary 17   |
| Appendix 1. Oyster Price and Weight Conversions 18   |
| Sydney Rock Oysters 18   |
| Pacific Oysters 18   |
| Weight Conversions 18  |

**Table 1: Snapshot of Aquaculture Production for 2007/2008** 

| Grouping          | Common Name             | Scientific Name                          | No. Farms with Permits for this Species | No. Farms Producing this Species | Commercial<br>Production<br>Area (ha) | Production (kg) | Average Price per kg (\$) | Total Value (\$) |
|-------------------|-------------------------|--|---|----------------------------------|---------------------------------------|-----------------|---------------------------|------------------|
| Crustaceans       | black tiger prawn       | Penaeus monodon                          | 12                                      | N/a                              | 124.2                                 | 201,850         | \$13.80                   | \$2,784,962      |
|                   | yabby                   | Cherax destructor                        | 106                                     | 20                               | 460.98**                              | 6,195           | \$21.00                   | \$130,094        |
|                   | yabby (bait)            | Cherax destructor                        |   |                                  |                                       |                 |                           | \$150,989        |
| Freshwater fish   | barramundi              | Lates calcarifer                         | 7                                       | N/a                              | 0.45                                  | 111,400         | \$11.83                   | \$1,318,300      |
|                   | brown trout             | Salmo trutta                             | 13                                      | N/a                              | 0.2                                   | 43              | \$19.91                   | \$856            |
|                   | eel-long finned         | Anguilla reinhardtii                     | 19                                      | N/a                              | 3.1                                   | 5,121           | \$10.21                   | \$52,300         |
|                   | golden perch            | Macquaria ambiqua                        | 96                                      | N/a                              | 0.6                                   | 328             | \$22.16                   | \$7,267          |
|                   | Murray cod              | Maccullochella peelii                    | 59                                      | 7                                | 8.37                                  | 8,516           | \$20.33                   | \$173,118        |
|                   | rainbow trout           | Oncorhynchus mykiss                      | 28                                      | 7                                | 4.37                                  | 130,448         | \$10.78                   | \$1,406,713      |
|                   | silver perch            | Bidyanus bidyanus                        | 108                                     | 28                               | 49.92                                 | 203,083         | \$11.10                   | \$2,253,513      |
| Marine fish       | mulloway                | Argyrosomus japonicus                    | 25                                      | N/a                              | 1.99                                  | 9,300           | \$7.59                    | \$70,572         |
|                   | sand whiting            | Sillago ciliata                          | 10                                      | N/a                              | 1                                     | 50              | \$12.00                   | \$600            |
|                   | snapper                 | Pagrus auratus                           | 14                                      | N/a                              | 1                                     | 80              | \$12.00                   | \$960            |
|                   | yellowfin bream         | Acanthopagrus australis                  | 13                                      | N/a                              | 1                                     | 110             | \$12.00                   | \$1,320          |
| Sub total         |                         |  |   |                                  |                                       |                 |                           | \$8,351,564      |
| Hatchery          | Hatchery (species)      | (see hatchery production table)          |   |                                  |                                       |                 |                           | \$2,273,738      |
| Mollusc - oysters | Sydney rock oyster      | Saccostrea glomerata (see oyster produ   | uction tables)                          |                                  |                                       |                 |                           | \$36,064,846     |
|                   | Pacific oyster          | Crassostrea gigas (see oyster production | on tables)                              |                                  |                                       |                 |                           | \$1,298,544      |
|                   | Triploid Pacific oyster | Crassostrea gigas                        |   |                                  |                                       |                 |                           | \$941,939        |
|                   | flat oysters            | Ostrea angasi                            |   |                                  |                                       |                 |                           | \$272,823        |
|                   | oyster spat             | (see oyster production tables)           |   |                                  |                                       |                 |                           | \$1,897,155      |
| *Other            |                         |  |   |                                  |                                       |                 |                           | \$465,400        |
| Total \$ Value    |                         |  |   |                                  |                                       |                 |                           | \$51,566,009     |

N/a = not available due to confidentiality e.g. fewer than five permits.

Note that the "Average Price per kg (\$)" has been rounded to nearest cent.

<sup>\*</sup>Other = Due to confidentiality these figures are included under this category. Species include, beach worm *Australonuphis parateres*, blue mussel *Mytilus galloprovincialis*, dusky flathead *Platycephalus fuscus*, pearl oyster *Pinctada imbricata* and yellowtail kingfish *Seriola lalandi*.

<sup>\*\*</sup>Includes Commercial Production Area Class E (multi site) aquaculture permits.

Table 2: Fish, Crustacean and Mollusc Production 2007/2008

| Grouping        | Common Name       | Scientific Name         | No. Farms with Permits for this Species | No. Farms Producing this Species | Commercial<br>Production<br>Area (ha) | Production (kg) | Average Price per<br>kg (\$) | Total Value (\$) |
|-----------------|-------------------|-------------------------|---|----------------------------------|---------------------------------------|-----------------|------------------------------|------------------|
| Crustaceans     | black tiger prawn | Penaeus monodon         | 12                                      | N/a                              | 124.2                                 | 201,850         | \$13.80                      | \$2,784,962      |
|                 | yabby             | Cherax destructor       | 106                                     | 20                               | 460.98**                              | 6,195           | \$21.00                      | \$130,094        |
|                 | yabby (bait)      | Cherax destructor       |   |                                  |                                       |                 |                              | \$150,989        |
| Freshwater fish | barramundi        | Lates calcarifer        | 7                                       | N/a                              | 0.45                                  | 111,400         | \$11.83                      | \$1,318,300      |
|                 | brown trout       | Salmo trutta            | 13                                      | N/a                              | 0.2                                   | 43              | \$19.91                      | \$856            |
|                 | eel-long finned   | Anguilla reinhardtii    | 19                                      | N/a                              | 3.1                                   | 5,121           | \$10.21                      | \$52,300         |
|                 | golden perch      | Macquaria ambiqua       | 96                                      | N/a                              | 0.6                                   | 328             | \$22.16                      | \$7,267          |
|                 | Murray cod        | Maccullochella peelii   | 59                                      | 7                                | 8.37                                  | 8,516           | \$20.33                      | \$173,118        |
|                 | rainbow trout     | Oncorhynchus mykiss     | 28                                      | 7                                | 4.37                                  | 130,448         | \$10.78                      | \$1,406,713      |
|                 | silver perch      | Bidyanus bidyanus       | 108                                     | 28                               | 49.92                                 | 203,083         | \$11.10                      | \$2,253,513      |
| Marine fish     | mulloway          | Argyrosomus japonicus   | 25                                      | N/a                              | 1.99                                  | 9,300           | \$7.59                       | \$70,572         |
|                 | sand whiting      | Sillago ciliata         | 10                                      | N/a                              | 1                                     | 50              | \$12.00                      | \$600            |
|                 | snapper           | Pagrus auratus          | 14                                      | N/a                              | 1                                     | 80              | \$12.00                      | \$960            |
|                 | yellowfin bream   | Acanthopagrus australis | 13                                      | N/a                              | 1                                     | 110             | \$12.00                      | \$1,320          |
| *Other          |                   |                         |   |                                  |                                       |                 |                              | \$129,900        |
| Total \$ Value  |                   |                         |   |                                  |                                       |                 |                              | \$8,481,464      |

N/a = not available due to confidentiality e.g. fewer than five permits

Note that the "Average Price per kg (\$)" has been rounded to the nearest cent.

<sup>\*</sup>Other = Due to confidentiality these figures are included under this category. Species include, blue mussel *Mytilus galloprovincialis*, dusky flathead *Platycephalus fuscus*, and yellowtail kingfish *Seriola lalandi*.

<sup>\*\*</sup>Includes Commercial Production Area Class E (multi site) aquaculture permits.

**Table 3: Commercial Hatchery Production 2007/2008** 

| Grouping        | Common Name        | Scientific Name         | Number of<br>Permits | Hatcheries<br>Producing | Product Description | Quantity  | Average Price per<br>Unit (\$) | Total Value (\$) |
|-----------------|--------------------|-------------------------|----------------------|-------------------------|---------------------|-----------|--------------------------------|------------------|
| Crustaceans     | black tiger prawn  | Penaeus monodon         | 7                    | N/a                     | Larvae              | 6,000,000 | 0.02                           | \$108,000        |
| Freshwater fish | aquarium species   | Various species         | 6                    | 5                       | Juveniles           | 223,634   | 0.97                           | \$217,519        |
|                 | Australian bass    | Macquaria novemaculeata | 16                   | N/a                     | Juveniles           | 304,846   | 0.62                           | \$188,304        |
|                 |                    |                         |                      |                         | Larvae              | 5,000     | 0.57                           | \$2,830          |
|                 | eel tailed catfish | Tandanus tandanus       | 19                   | N/a                     | Juveniles           | 18,365    | 1.78                           | \$32,753         |
|                 | golden perch       | Macquaria ambiqua       | 36                   | 8                       | Juveniles           | 1,389,522 | 0.22                           | \$307,377        |
|                 | goldfish           | Carassius auratus       | 8                    | N/a                     | Juveniles           | 56,000    | 0.67                           | \$37,400         |
|                 | koi carp           | Cyprinus carpio         | 8                    | 6                       | Juveniles           | 243,000   | 0.71                           | \$172,500        |
|                 | Murray cod         | Maccullochella peelii   | 17                   | 8                       | Juveniles           | 1,427,769 | 0.60                           | \$851,577        |
|                 |                    |                         |                      |                         | Larvae              | 266,000   | 0.20                           | \$52,150         |
|                 | rainbow trout      | Oncorhynchus mykiss     | 12                   | N/a                     | Juveniles           | 22,958    | 1.23                           | \$28,154         |
|                 | silver perch       | Bidyanus bidyanus       | 38                   | 11                      | Juveniles           | 883,270   | 0.27                           | \$240,084        |
| Marine fish     | mulloway           | Argyrosomus japonicus   | 11                   | N/a                     | Juveniles           | 24,800    | 0.83                           | \$20,460         |
|                 | Yellowfin bream    | Acanthopagrus australis | 6                    | N/a                     | Juveniles           | 50        | 6.00                           | \$300            |
| *Other          |                    |                         |                      |                         |                     |           |                                | \$14,330         |
| Total Value     |                    |                         |                      |                         |                     |           |                                | \$2,273,738      |

N/a = not available due to confidentiality e.g. fewer than five permits

\*Other = Due to confidentiality these figures are included under this category. Species include silver bream *Acanthopagrus australis* & sand whiting *Sillago ciliata*.

Note that the "Average Price per Unit (\$)" has been rounded to the nearest cent.

Figure A: Comparative graph of Non-Oyster Aquaculture Production

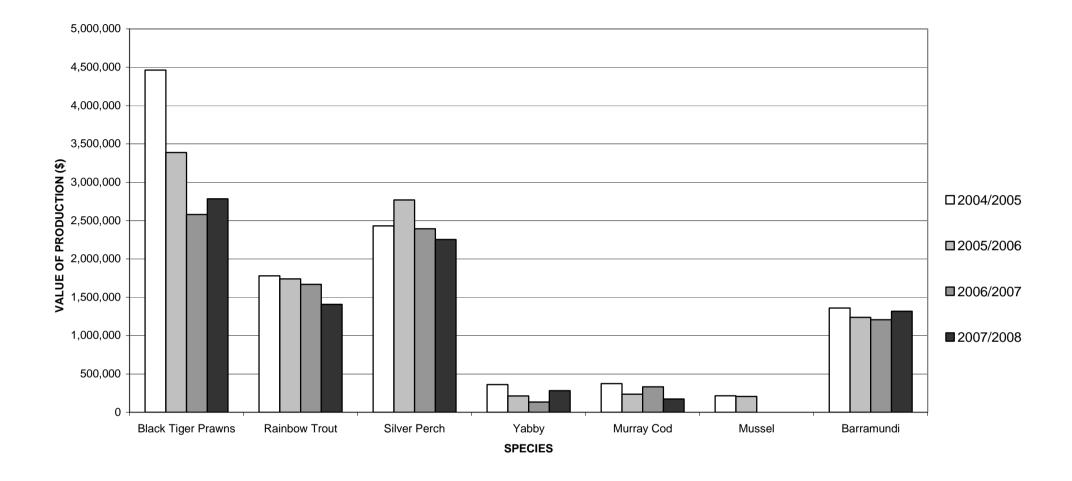


Table 4: Sydney Rock Oyster Production – 2004/2005, 2005/2006, 2006/2007 and 2007/2008 by Estuary

| Estuary          | Plate Grade Dozens |           |           |           |           | Bistro Grad | de Dozens |           |           | Bottle Grad | le Dozens |           |           | Total D   | ozens     |           |
|------------------|--------------------|-----------|-----------|-----------|-----------|-------------|-----------|-----------|-----------|-------------|-----------|-----------|-----------|-----------|-----------|-----------|
|                  | 04/05              | 05/06     | 06/07     | 07/08     | 04/05     | 05/06       | 06/07     | 07/08     | 04/05     | 05/06       | 06/07     | 07/08     | 04/05     | 05/06     | 06/07     | 07/08     |
| Nambucca River   | 21,997             | 44,582    | 30,823    | 32,181    | 23,030    | 44,075      | 9,362     | 44,137    | 19,630    | 19,235      | 17,161    | 34,789    | 64,657    | 107,892   | 107,346   | 111,107   |
| Macleay River    | 20,392             | 39,342    | 5,271     | 4,982     | 35,502    | 58,614      | 10,940    | 12,762    | 75,104    | 78,467      | 28,116    | 47,020    | 130,998   | 176,423   | 44,327    | 64,764    |
| Hastings River   | 50,570             | 65,248    | 66,552    | 32,253    | 116,535   | 97,224      | 95,509    | 75,111    | 133,150   | 135,296     | 148,339   | 119,559   | 300,255   | 297,768   | 310,400   | 226,923   |
| Camden Haven     | 75,400             | 110,511   | 88,608    | 78,450    | 60,462    | 71,667      | 77,415    | 51,615    | 129,285   | 129,995     | 145,530   | 86,030    | 265,147   | 312,173   | 311,553   | 216,095   |
| Manning River    | 77,957             | 80,873    | 80,971    | 23,911    | 62,324    | 79,605      | 52,557    | 20,246    | 107,670   | 172,607     | 130,409   | 26,666    | 247,951   | 333,085   | 263,937   | 70,823    |
| Wallis Lake      | 490,654            | 403,249   | 455,384   | 520,523   | 633,423   | 583,373     | 726,249   | 815,855   | 1,098,017 | 1,026,736   | 1,138,780 | 1,328,837 | 2,222,094 | 2,013,358 | 2,320,413 | 2,665,215 |
| Port Stephens    | 249,250            | 248,028   | 292,611   | 272,974   | 206,823   | 196,873     | 200,773   | 225,323   | 233,018   | 271,708     | 189,167   | 108,610   | 689,091   | 716,609   | 682,551   | 606,907   |
| Brisbane Water   | 146,435            | 108,261   | 43,000    | 34,765    | 126,799   | 122,770     | 61,377    | 74,104    | 246,526   | 260,593     | 167,998   | 143,295   | 519,760   | 491,624   | 272,375   | 252,164   |
| Hawkesbury River | 71,462             | 300       | 2,000     |           | 119,220   | 440         | 3,400     |           | 265,348   | 4,710       | 5,100     | 5,500     | 456,030   | 5,450     | 10,500    | 5,500     |
| Shoalhaven River | 24,098             | 12,224    | 18,814    | 13,976    | 13,054    | 13,717      | 14,320    | 15,364    | 3,633     | 8,842       | 15,541    | 10,423    | 40,785    | 34,783    | 48,675    | 39,763    |
| Crookhaven River | 27,267             | 34,968    | 36,472    | 35,012    | 36,248    | 40,799      | 34,430    | 35,480    | 58,245    | 54,757      | 51,732    | 56,942    | 121,760   | 130,524   | 122,634   | 127,434   |
| Clyde River      | 196,422            | 203,277   | 152,254   | 137,818   | 393,392   | 270,543     | 210,894   | 238,164   | 488,153   | 426,335     | 407,189   | 374,212   | 1,077,967 | 900,155   | 770,337   | 750,194   |
| Tuross Lake      | 9,074              | 12,688    | 27,250    | 23,130    | 33,940    | 28,780      | 30,090    | 33,414    | 30,645    | 30,400      | 22,875    | 26,409    | 73,659    | 71,868    | 80,215    | 82,953    |
| Wagonga Inlet    | 19,980             | 29,628    | 32,200    | 42,176    | 69,906    | 83,551      | 114,027   | 104,917   | 125,511   | 143,509     | 171,172   | 82,965    | 215,397   | 256,688   | 317,399   | 230,058   |
| Wapengo Lake     | 8,604              | 14,812    | 11,555    | 12,656    | 44,435    | 48,280      | 35,055    | 40,696    | 27,300    | 24,370      | 22,695    | 32,608    | 80,339    | 87,462    | 69,305    | 85,960    |
| Merimbula Lake   | 106,119            | 62,495    | 116,760   | 76,852    | 43,280    | 63,611      | 74,407    | 47,927    | 42,159    | 73,801      | 59,994    | 126,916   | 191,558   | 199,907   | 251,161   | 251,695   |
| Pambula River    | 35,062             | 27,600    | 40,467    | 40,472    | 59,940    | 50,117      | 63,943    | 50,038    | 83,524    | 87,082      | 92,484    | 90,416    | 178,526   | 164,799   | 196,894   | 180,926   |
| Wonboyn River    | 28,001             | 24,356    | 2,6408    | 35,876    | 17,875    | 17,067      | 21,715    | 17,427    | 6,552     | 3,617       | 7729      | 9,485     | 52,428    | 45,040    | 55,852    | 62,788    |
| **Others         | 95,859             | 78,515    | 98,430    | 123,422   | 81,422    | 44,921      | 117,183   | 103,771   | 80,737    | 37,436      | 72,980    | 91,616    | 258,018   | 160,872   | 288,593   | 318,809   |
| Totals           | 1,754,603          | 1,630,390 | 1,625,830 | 1,541,429 | 2,177,610 | 1,940,741   | 2,003,646 | 2,006,351 | 3,254,207 | 2,996,362   | 2,894,991 | 2,802,298 | 7,186,420 | 6,567,493 | 6,524,467 | 6,350,078 |

<sup>\*\*</sup>Others not named for confidentiality include: Tweed River, Richmond River, Clarence River, Wooli Wooli River, Bellinger River, Hunter River, Botany Bay, Bermagui River & Nelson Lagoon.

N/a: Data not available for confidentiality reasons.

**Table 5: Sydney Rock Oyster Sales by Estuary and Production Method** 

| Estuary        | Type of Cultivation | Plate<br>Grade<br>(Bags) | Plate<br>Grade<br>(Dozens) | Value(\$)   | Bistro<br>Grade<br>(Bags) | Bistro<br>Grade<br>(Dozens) | Value(\$)   | Bottle<br>Grade<br>(Bags) | Bottle<br>Grade<br>(Dozens) | Value(\$)   | Total<br>Bags | Total<br>Dozens | Total value (\$) |
|----------------|---------------------|--------------------------|----------------------------|-------------|---------------------------|-----------------------------|-------------|---------------------------|-----------------------------|-------------|---------------|-----------------|------------------|
| Nambucca River | Floating            | 10                       | 1,000                      | \$7,840     | 20                        | 2,200                       | \$13,266    | 70                        | 9,100                       | \$38,584    | 100           | 12,300          | \$59,690         |
|                | Raft/Pontoon        | 212                      | 21,181                     | \$166,059   | 331                       | 36,437                      | \$219,715   | 160                       | 20,814                      | \$88,251    | 703           | 78,432          | \$474,026        |
|                | Tray                | 100                      | 10,000                     | \$78,400    | 50                        | 5,500                       | \$33,165    | 38                        | 4,875                       | \$20,670    | 188           | 20,375          | \$132,235        |
| Estuary Total  |                     | 322                      | 32,181                     | \$252,299   | 401                       | 44,137                      | \$266,146   | 268                       | 34,789                      | \$147,505   | 991           | 111,107         | \$665,951        |
| Macleay River  | Baskets             | 24                       | 2,432                      | \$19,067    | 62                        | 6,874                       | \$41,450    | 219                       | 28,472                      | \$120,721   | 306           | 37,778          | \$181,238        |
|                | Floating            | 5                        | 500                        | \$3,920     | 1                         | 140                         | \$844       |                           |                             |             | 6             | 640             | \$4,764          |
|                | Raft/Pontoon        | 1                        | 68                         | \$533       | 1                         | 74                          | \$446       | 1                         | 88                          | \$373       | 2             | 230             | \$1,352          |
|                | Tray                | 20                       | 1,982                      | \$15,539    | 52                        | 5,674                       | \$34,214    | 142                       | 18,460                      | \$78,270    | 213           | 26,116          | \$128,024        |
| Estuary Total  |                     | 50                       | 4,982                      | \$39,059    | 116                       | 12,762                      | \$76,955    | 362                       | 47,020                      | \$199,365   | 528           | 64,764          | \$315,379        |
| Hastings River | Baskets             |                          |                            |             | 59                        | 6,500                       | \$39,195    | 19                        | 2,500                       | \$10,600    | 78            | 9,000           | \$49,795         |
| <u> </u>       | Floating            | 17                       | 1,653                      | \$12,960    | 10                        | 1,110                       | \$6,693     | 19                        | 2,500                       | \$10,600    | 46            | 5,263           | \$30,253         |
|                | Raft/Pontoon        | 15                       | 1,450                      | \$11,368    | 39                        | 4,251                       | \$25,634    | 606                       | 78,717                      | \$333,760   | 659           | 84,418          | \$370,762        |
|                | Tray                | 292                      | 29,150                     | \$228,536   | 575                       | 63,250                      | \$381,398   | 276                       | 35,842                      | \$151,970   | 1,142         | 128,242         | \$761,904        |
| Estuary Total  |                     | 323                      | 32,253                     | \$252,864   | 683                       | 75,111                      | \$452,919   | 920                       | 119,559                     | \$506,930   | 1,925         | 226,923         | \$1,212,713      |
| Camden Haven   | Raft/Pontoon        | 639                      | 63,900                     | \$500,976   | 304                       | 33,440                      | \$201,643   | 551                       | 71,630                      | \$303,711   | 1,494         | 168,970         | \$1,006,330      |
|                | Stick               |                          | ,                          | , ,         | 103                       | 11,300                      | \$68,139    | 100                       | 13,000                      | \$55,120    | 203           | 24,300          | \$123,259        |
|                | Tray                | 146                      | 14,550                     | \$114,072   | 63                        | 6,875                       | \$41,456    | 11                        | 1,400                       | \$5,936     | 219           | 22,825          | \$161,464        |
| Estuary Total  |                     | 785                      | 78,450                     | \$615,048   | 469                       | 51,615                      | \$311,238   | 662                       | 86,030                      | \$364,767   | 1,915         | 216,095         | \$1,291,054      |
| Manning River  | Baskets             | 40                       | 4,000                      | \$31,360    | 21                        | 2,300                       | \$13,869    | 9                         | 1,150                       | \$4,876     | 70            | 7,450           | \$50,105         |
|                | Floating            |                          |                            |             | 7                         | 800                         | \$4,824     | 15                        | 2,000                       | \$8,480     | 23            | 2,800           | \$13,304         |
|                | Long-line           | 5                        | 500                        | \$3,920     |                           |                             |             |                           |                             |             | 5             | 500             | \$3,920          |
|                | Tray                | 194                      | 19,411                     | \$152,182   | 156                       | 17,146                      | \$103,390   | 181                       | 23,516                      | \$99,708    | 531           | 60,073          | \$355,280        |
| Estuary Total  |                     | 239                      | 23,911                     | \$187,462   | 184                       | 20,246                      | \$122,083   | 205                       | 26,666                      | \$113,064   | 628           | 70,823          | \$422,609        |
| Wallis Lake    | Baskets             | 11                       | 1,076                      | \$8,436     | 87                        | 9,553                       | \$57,605    | 217                       | 28,175                      | \$119,462   | 314           | 38,804          | \$185,502        |
| -              | Stick               | 1,008                    | 100,755                    | \$789,919   | 1,549                     | 170,393                     | \$1,027,470 | 2,879                     | 374,286                     | \$1,586,973 | 5,436         | 645,434         | \$3,404,362      |
|                | Tray                | 4,187                    | 418,692                    | \$3,282,545 | 5,781                     | 635,909                     | \$3,834,531 | 7,126                     | 926,376                     | \$3,927,834 | 17,094        | 1,980,977       | \$11,044,911     |
| Estuary Total  |                     | 5,205                    | 520,523                    | \$4,080,900 | 7,417                     | 815,855                     | \$4,919,606 | 10,222                    | 1,328,837                   | \$5,634,269 | 22,844        | 2,665,215       | \$14,634,775     |
| Port Stephens  | Baskets             | 48                       | 4,804                      | \$37,663    | 53                        | 5,804                       | \$34,998    | 5                         | 613                         | \$2,599     | 106           | 11,221          | \$75,261         |

| Estuary          | Type of Cultivation | Plate<br>Grade<br>(Bags) | Plate<br>Grade<br>(Dozens) | Value(\$)             | Bistro<br>Grade<br>(Bags) | Bistro<br>Grade<br>(Dozens) | Value(\$)              | Bottle<br>Grade<br>(Bags) | Bottle<br>Grade<br>(Dozens) | Value(\$)              | Total<br>Bags | Total<br>Dozens   | Total value (\$) |
|------------------|---------------------|--------------------------|----------------------------|-----------------------|---------------------------|-----------------------------|------------------------|---------------------------|-----------------------------|------------------------|---------------|-------------------|------------------|
|                  | Long-line           | 40                       | 4,000                      | \$31,360              | 45                        | 5,000                       | \$30,150               | 3                         | 334                         | \$1,416                | 88            | 9,334             | \$62,926         |
|                  | Stick               | 27                       | 2,650                      | \$20,776              | 72                        | 7,913                       | \$47,715               | 17                        | 2,273                       | \$9,638                | 116           | 12,836            | \$78,129         |
|                  | Tray                | 2,615                    | 261,520                    | \$2,050,317           | 1,878                     | 206,606                     | \$1,245,834            | 811                       | 105,390                     | \$446,854              | 5,304         | 573,516           | \$3,743,005      |
| Estuary Total    |                     | 2,730                    | 272,974                    | \$2,140,116           | 2,048                     | 225,323                     | \$1,358,698            | 835                       | 108,610                     | \$460,506              | 5,614         | 606,907           | \$3,959,320      |
| <b>5</b>         |                     |                          |                            | 0.000                 |                           |                             | <b>^-</b>              |                           |                             | <b>^</b>               |               |                   | \$268,893        |
| Brisbane Water   | Baskets             | 17                       | 1,650                      | \$12,936              | 118                       | 12,950                      | \$78,089               | 323                       | 41,950                      | \$177,868              | 457           | 56,550            | \$9,992          |
|                  | Floating            |                          |                            |                       | 11                        | 1,200                       | \$7,236                | 5                         | 650                         | \$2,756                | 16            | 1,850             | \$44,019         |
|                  | Long-line           | 45                       | 4.500                      | 044.700               | 66                        | 7,300                       | \$44,019               |                           |                             |                        | 66            | 7,300             | \$15,680         |
|                  | Raft/Pontoon        | 15<br>90                 | 1,500                      | \$11,760<br>\$70,560  | 6<br>160                  | 650                         | \$3,920<br>\$106.367   | 420                       | 54,587                      | ¢221_440               | 21<br>670     | 2,150             | \$408,276        |
|                  | Stick<br>Tray       | 226                      | 9,000<br>22,615            | \$70,560<br>\$177,302 | 313                       | 17,623<br>34,381            | \$106,267<br>\$207,317 | 355                       | 46,108                      | \$231,449<br>\$195,498 | 893           | 81,210<br>103,104 | \$580,117        |
| Estuary Total    | Tiay                | 348                      | 34,765                     | \$272,558             | 674                       | <b>74,104</b>               | \$446,847              | 1,102                     | 143,295                     | \$607,571              | 2,124         | 252,164           | \$1,326,976      |
| Lottudi y Totul  |                     | 040                      | 04,700                     | ΨΕΙ Ε,000             | 014                       | 74,104                      | ψ++0,0+1               | 1,102                     | 140,200                     | ψοστ,στι               | 2,124         | 202,104           |                  |
| Hawkesbury River | Tray                |                          |                            |                       |                           |                             |                        | 42                        | 5,500                       | \$23,320               | 42            | 5,500             | \$23,320         |
| Estuary Total    |                     |                          |                            |                       |                           |                             |                        | 42                        | 5,500                       | \$23,320               | 42            | 5,500             | \$23,320         |
|                  |                     |                          |                            |                       |                           |                             |                        |                           |                             |                        |               |                   |                  |
| Shoalhaven River | Baskets             | 1                        | 100                        | \$784                 | 25                        | 2,696                       | \$16,257               | 23                        | 2,994                       | \$12,695               | 49            | 5,790             | \$29,735         |
|                  | Floating            |                          |                            |                       | 24                        | 2,668                       | \$16,088               | 5                         | 668                         | \$2,832                | 29            | 3,336             | \$18,920         |
|                  | Long-line           |                          |                            |                       | 24                        | 2,666                       | \$16,076               | 5                         | 666                         | \$2,824                | 29            | 3,332             | \$18,900         |
|                  | Tray                | 139                      | 13,876                     | \$108,788             | 67                        | 7,334                       | \$44,224               | 47                        | 6,095                       | \$25,843               | 252           | 27,305            | \$178,855        |
| Estuary Total    |                     | 140                      | 13,976                     | \$109,572             | 140                       | 15,364                      | \$92,645               | 80                        | 10,423                      | \$44,194               | 360           | 39,763            | \$246,410        |
|                  |                     |                          |                            |                       |                           |                             |                        |                           |                             |                        |               |                   | <b></b>          |
| Crookhaven River | Baskets             | 267                      | 26,697                     | \$209,304             | 211                       | 23,195                      | \$139,866              | 175                       | 22,799                      | \$96,668               | 653           | 72,691            | \$445,838        |
|                  | Floating            | 4                        | 400                        | \$3,136               |                           |                             |                        |                           |                             |                        | 4             | 400               | \$3,136          |
|                  | Long-line           |                          |                            |                       | 9                         | 1,000                       | \$6,030                | 76                        | 9,850                       | \$41,764               | 85            | 10,850            | \$47,794         |
|                  | Slats               |                          |                            |                       |                           |                             |                        | 61                        | 7,943                       | \$33,678               | 61            | 7,943             | \$33,678         |
|                  | Tray                | 79                       | 7,915                      | \$62,054              | 103                       | 11,285                      | \$68,049               | 126                       | 16,350                      | \$69,324               | 308           | 35,550            | \$199,426        |
| Estuary Total    |                     | 350                      | 35,012                     | \$274,494             | 323                       | 35,480                      | \$213,944              | 438                       | 56,942                      | \$241,434              | 1,111         | 127,434           | \$729,873        |
| Clyde River      | Baskets             | 75                       | 7,469                      | \$58,557              | 158                       | 17,426                      | \$105,079              | 340                       | 44,136                      | \$187,137              | 573           | 69,031            | \$350,772        |
|                  | Floating            | 40                       | 4,000                      | \$31,360              | 27                        | 3,000                       | \$18,090               | -                         | ,                           |                        | 67            | 7,000             | \$49,450         |
|                  | Stick               | 115                      | 11,499                     | \$90,152              | 49                        | 5,399                       | \$32,556               | 302                       | 39,205                      | \$166,229              | 466           | 56,103            | \$288,937        |
|                  | Tray                | 1,149                    | 114,850                    | \$900,424             | 1,930                     | 212,339                     | \$1,280,404            | 2,237                     | 290,871                     | \$1,233,293            | 5,316         | 618,060           | \$3,414,121      |
| Estuary Total    |                     | 1,378                    | 137,818                    | \$1,080,493           | 2,165                     | 238,164                     | \$1,436,129            | 2,879                     | 374,212                     | \$1,586,659            | 6,422         | 750,194           | \$4,103,281      |

| Estuary        | Type of Cultivation | Plate<br>Grade<br>(Bags) | Plate<br>Grade<br>(Dozens) | Value(\$) | Bistro<br>Grade<br>(Bags) | Bistro<br>Grade<br>(Dozens) | Value(\$) | Bottle<br>Grade<br>(Bags) | Bottle<br>Grade<br>(Dozens) | Value(\$) | Total<br>Bags | Total<br>Dozens | Total value (\$) |
|----------------|---------------------|--------------------------|----------------------------|-----------|---------------------------|-----------------------------|-----------|---------------------------|-----------------------------|-----------|---------------|-----------------|------------------|
| Tuross Lake    | Baskets             | 113                      | 11,300                     | \$88,592  | 187                       | 20,600                      | \$124,218 | 99                        | 12,900                      | \$54,696  | 400           | 44,800          | \$267,506        |
|                | Tray                | 118                      | 11,830                     | \$92,747  | 116                       | 12,814                      | \$77,268  | 104                       | 13,509                      | \$57,278  | 339           | 38,153          | \$227,294        |
| Estuary Total  |                     | 231                      | 23,130                     | \$181,339 | 304                       | 33,414                      | \$201,486 | 203                       | 26,409                      | \$111,974 | 738           | 82,953          | \$494,800        |
|                |                     |                          |                            |           |                           |                             |           |                           |                             |           |               |                 |                  |
| Wagonga Inlet  | Baskets             | 15                       | 1,500                      | \$11,760  | 19                        | 2,100                       | \$12,663  | 9                         | 1,200                       | \$5,088   | 43            | 4,800           | \$29,511         |
|                | Long-line           | 1                        | 100                        | \$784     | 15                        | 1,700                       | \$10,251  | 48                        | 6,300                       | \$26,712  | 65            | 8,100           | \$37,747         |
|                | Tray                | 406                      | 40,576                     | \$318,116 | 919                       | 101,117                     | \$609,736 | 581                       | 75,465                      | \$319,972 | 1,906         | 217,158         | \$1,247,823      |
| Estuary Total  |                     | 422                      | 42,176                     | \$330,660 | 954                       | 104,917                     | \$632,650 | 638                       | 82,965                      | \$351,772 | 2,014         | 230,058         | \$1,315,081      |
|                |                     |                          |                            |           |                           |                             |           |                           |                             |           |               |                 |                  |
| Wapengo Lake   | Baskets             | 6                        | 600                        | \$4,704   | 13                        | 1,375                       | \$8,291   | 15                        | 1,950                       | \$8,268   | 34            | 3,925           | \$21,263         |
|                | Raft/Pontoon        |                          |                            |           |                           |                             |           | 12                        | 1,600                       | \$6,784   | 12            | 1,600           | \$6,784          |
|                | Stick               | 2                        | 200                        | \$1,568   | 13                        | 1,375                       | \$8,291   | 15                        | 1,950                       | \$8,268   | 30            | 3,525           | \$18,127         |
|                | Tray                | 119                      | 11,856                     | \$92,951  | 345                       | 37,946                      | \$228,814 | 209                       | 27,108                      | \$114,938 | 672           | 76,910          | \$436,703        |
| Estuary Total  |                     | 127                      | 12,656                     | \$99,223  | 370                       | 40,696                      | \$245,397 | 251                       | 32,608                      | \$138,258 | 747           | 85,960          | \$482,878        |
|                |                     |                          |                            |           |                           |                             |           |                           |                             |           |               |                 |                  |
| Merimbula Lake | Baskets             |                          |                            |           | 9                         | 1,000                       | \$6,030   | 9                         | 1,105                       | \$4,685   | 18            | 2,105           | \$10,715         |
|                | Floating            | 32                       | 3,185                      | \$24,970  | 26                        | 2,910                       | \$17,547  | 34                        | 4,440                       | \$18,826  | 92            | 10,535          | \$61,343         |
|                | Long-line           | 51                       | 5,100                      | \$39,984  | 58                        | 6,332                       | \$38,182  | 10                        | 1,300                       | \$5,512   | 119           | 12,732          | \$83,678         |
|                | Stick               | 284                      | 28,400                     | \$222,656 |                           |                             |           |                           |                             |           | 284           | 28,400          | \$222,656        |
|                | Tray                | 402                      | 40,167                     | \$314,909 | 343                       | 37,685                      | \$227,241 | 924                       | 120,071                     | \$509,101 | 1,668         | 197,923         | \$1,051,251      |
| Estuary Total  |                     | 769                      | 76,852                     | \$602,520 | 436                       | 47,927                      | \$289,000 | 976                       | 126,916                     | \$538,124 | 2,180         | 251,695         | \$1,429,643      |
|                |                     |                          |                            |           |                           |                             |           |                           |                             |           |               |                 |                  |
| Pambula River  | Baskets             | 94                       | 9,362                      | \$73,398  | 52                        | 5,688                       | \$34,299  | 77                        | 9,951                       | \$42,192  | 222           | 25,001          | \$149,889        |
|                | Floating            | 23                       | 2,264                      | \$17,750  | 37                        | 4,067                       | \$24,524  | 15                        | 1,981                       | \$8,399   | 75            | 8,312           | \$50,673         |
|                | Long-line           | 2                        | 230                        | \$1,803   | 1                         | 150                         | \$905     | 1                         | 90                          | \$382     | 4             | 470             | \$3,089          |
|                | Raft/Pontoon        | 1                        | 83                         | \$651     | 8                         | 840                         | \$5,065   | 10                        | 1,340                       | \$5,682   | 19            | 2,263           | \$11,398         |
|                | Slats               | 1                        | 87                         | \$682     |                           |                             |           |                           |                             |           | 1             | 87              | \$682            |
|                | Stick               |                          |                            |           | 1                         | 69                          | \$416     | 3                         | 371                         | \$1,573   | 3             | 440             | \$1,989          |
|                | Tray                | 284                      | 28,446                     | \$223,017 | 357                       | 39,224                      | \$236,521 | 590                       | 76,683                      | \$325,136 | 1,231         | 144,353         | \$784,673        |
| Estuary Total  |                     | 405                      | 40,472                     | \$317,300 | 455                       | 50,038                      | \$301,729 | 696                       | 90,416                      | \$383,364 | 1,555         | 180,926         | \$1,002,393      |
|                |                     |                          |                            |           |                           |                             |           |                           |                             |           |               |                 |                  |
| Wonboyn River  | Baskets             | 12                       | 1,200                      | \$9,408   | 23                        | 2,500                       | \$15,075  | 8                         | 1,000                       | \$4,240   | 42            | 4,700           | \$28,723         |
|                | Floating            | 245                      | 24,548                     | \$192,456 | 88                        | 9,650                       | \$58,190  | 38                        | 4,950                       | \$20,988  | 371           | 39,148          | \$271,634        |
|                | Long-line           | 72                       | 7,189                      | \$56,362  | 20                        | 2,229                       | \$13,441  | 8                         | 1,000                       | \$4,240   | 100           | 10,418          | \$74,043         |
|                | Stick               | 20                       | 2,000                      | \$15,680  | 9                         | 1,000                       | \$6,030   | 4                         | 500                         | \$2,120   | 33            | 3,500           | \$23,830         |

| Estuary       | Type of Cultivation | Plate<br>Grade<br>(Bags) | Plate<br>Grade<br>(Dozens) | Value(\$)    | Bistro<br>Grade<br>(Bags) | Bistro<br>Grade<br>(Dozens) | Value(\$)    | Bottle<br>Grade<br>(Bags) | Bottle<br>Grade<br>(Dozens) | Value(\$)    | Total<br>Bags | Total<br>Dozens | Total value (\$) |
|---------------|---------------------|--------------------------|----------------------------|--------------|---------------------------|-----------------------------|--------------|---------------------------|-----------------------------|--------------|---------------|-----------------|------------------|
|               | Tray                | 9                        | 939                        | \$7,362      | 19                        | 2,048                       | \$12,349     | 16                        | 2,035                       | \$8,628      | 44            | 5,022           | \$28,340         |
| Estuary Total |                     | 359                      | 35,876                     | \$281,268    | 158                       | 17,427                      | \$105,085    | 73                        | 9,485                       | \$40,216     | 590           | 62,788          | \$426,569        |
|               |                     |                          |                            |              |                           |                             |              |                           |                             |              |               |                 |                  |
| Others        | Baskets             | 20                       | 2,000                      | \$15,680     | 15                        | 1,700                       | \$10,251     | 102                       | 13,250                      | \$56,180     | 137           | 16,950          | \$82,111         |
|               | Floating            | 10                       | 1,045                      | \$8,193      | 37                        | 4,113                       | \$24,801     | 132                       | 17,100                      | \$72,504     | 179           | 22,258          | \$105,498        |
|               | Long-line           | 5                        | 475                        | \$3,724      | 18                        | 1,988                       | \$11,988     | 12                        | 1,553                       | \$6,585      | 35            | 4,016           | \$22,296         |
|               | Raft/Pontoon        | 392                      | 39,200                     | \$307,328    | 324                       | 35,590                      | \$214,608    | 56                        | 7,250                       | \$30,740     | 772           | 82,040          | \$552,676        |
|               | Tray                | 807                      | 80,702                     | \$632,704    | 549                       | 60,380                      | \$364,091    | 404                       | 52,463                      | \$222,443    | 1,760         | 193,545         | \$1,219,238      |
| Others Total  |                     | 1,234                    | 123,422                    | \$967,628    | 943                       | 103,771                     | \$625,739    | 706                       | 91,616                      | \$388,452    | 2,883         | 318,809         | \$1,981,819      |
| TOTALS        |                     | 15,414                   | 1,541,429                  | \$12,084,803 | 18,239                    | 2,006,351                   | \$12,098,297 | 21,557                    | 2,802,298                   | \$11,881,744 | 55,211        | 6,350,078       | \$36,064,843     |

<sup>\*\*</sup> Others not named for confidentiality include: Tweed River, Richmond River, Clarence River, Wooli Wooli River, Bellinger River, Hunter River, Botany Bay, Bermagui River & Nelson Lagoon.

Please note: Due to rounding effect there may be some small variances in bag quantities & \$ value.

Table 6: Sydney Rock Oyster Sales by Market

| Market Description      |        | Plate Grade |              |        | Bistro Grad | е            | Bottle Grade |           |              | Total  |           |              |  |
|-------------------------|--------|-------------|--------------|--------|-------------|--------------|--------------|-----------|--------------|--------|-----------|--------------|--|
|                         | Bags   | Dozens      | Value (\$)   | Bags   | Dozens      | Value (\$)   | Bags         | Dozens    | Value (\$)   | Bags   | Dozens    | Value (\$)   |  |
| Export                  | 49     | 4,860       | \$38,102     |        |             |              |              |           |              | 49     | 4,860     | \$38,102     |  |
| Interstate              | 2,346  | 234,648     | \$1,839,640  | 3,162  | 347,854     | \$2,097,560  | 5,098        | 662,758   | \$2,810,094  | 10,607 | 1,245,260 | \$6,747,294  |  |
| Local                   | 3,443  | 344,270     | \$2,699,077  | 4,071  | 447,811     | \$2,700,300  | 4,847        | 630,119   | \$2,671,705  | 12,361 | 1,422,200 | \$8,071,082  |  |
| NSW (Other than Sydney) | 1,099  | 109,863     | \$861,326    | 1,625  | 178,772     | \$1,077,995  | 2,051        | 266,635   | \$1,130,532  | 4,775  | 555,270   | \$3,069,853  |  |
| Sydney                  | 8,478  | 847,788     | \$6,646,658  | 9,381  | 1,031,914   | \$6,222,441  | 9,560        | 1,242,786 | \$5,269,413  | 27,419 | 3,122,488 | \$18,138,512 |  |
| Totals                  | 15,414 | 1,541,429   | \$12,084,803 | 18,240 | 2,006,351   | \$12,098,297 | 21,556       | 2,802,298 | \$11,881,744 | 55,210 | 6,350,078 | \$36,064,843 |  |

Please Note: Due to rounding effect there may be some small variances in bag quantities and \$ value.

**Table 7: Sydney Rock Oyster Sales by Production Method** 

| Type of Cultivation |        | Plate Grade |              |        | Bistro Grad | le           |        | Bottle Grad | de           |        | Total     |              |
|---------------------|--------|-------------|--------------|--------|-------------|--------------|--------|-------------|--------------|--------|-----------|--------------|
|                     | Bags   | Dozens      | Value (\$)   | Bags   | Dozens      | Value (\$)   | Bags   | Dozens      | Value (\$)   | Bags   | Dozens    | Value \$     |
| Baskets             | 742    | 74,190      | \$581,650    | 1,111  | 122,261     | \$737,234    | 1,647  | 214,145     | \$907,975    | 3,501  | 410,596   | \$2,226,858  |
| Floating            | 386    | 38,595      | \$302,585    | 290    | 31,858      | \$192,104    | 334    | 43,389      | \$183,969    | 1,009  | 113,842   | \$678,658    |
| Long-line           | 176    | 17,594      | \$137,937    | 258    | 28,365      | \$171,041    | 162    | 21,093      | \$89,434     | 596    | 67,052    | \$398,412    |
| Raft/Pontoon        | 1,274  | 127,382     | \$998,675    | 1,012  | 111,282     | \$671,030    | 1,396  | 181,439     | \$769,301    | 3,681  | 420,103   | \$2,439,007  |
| Slats               | 1      | 87          | \$682        |        |             |              | 61     | 7,943       | \$33,678     | 62     | 8,030     | \$34,360     |
| Stick               | 1,545  | 154,504     | \$1,211,311  | 1,955  | 215,072     | \$1,296,884  | 3,740  | 486,172     | \$2,061,369  | 7,240  | 855,748   | \$4,569,565  |
| Tray                | 11,291 | 1,129,077   | \$8,851,964  | 13,614 | 1,497,513   | \$9,030,003  | 14,216 | 1,848,117   | \$7,836,016  | 39,121 | 4,474,707 | \$25,717,983 |
| Totals              | 15,414 | 1,541,429   | \$12,084,803 | 18,240 | 2,006,351   | \$12,098,297 | 21,556 | 2,802,298   | \$11,881,744 | 55,210 | 6,350,078 | \$36,064,843 |

Please Note: Due to rounding effect there may be some small variances in bag quantities and \$ value.

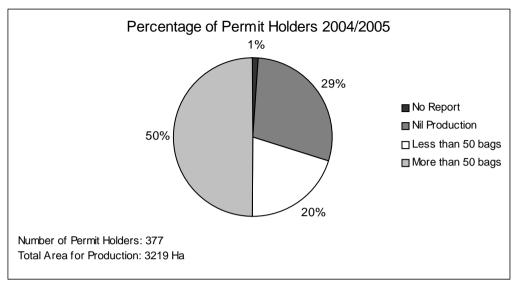
**Table 8: Sydney Rock Oyster Sales by Permit Holders** 

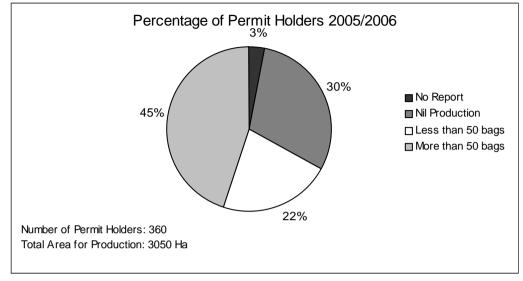
| Production Range                  | 0 Bags<br>No Prod<br>Report<br>Returned | 0 Bags<br>(nil<br>prod) | <=25<br>Bags | >25 and<br><=50<br>Bags | >50 and<br><= 100<br>Bags | >100 and<br><=150<br>Bags | >150 and<br><= 250<br>Bags | >250 and<br><= 500 Bags | >500 and<br><=1000 Bags | >1000<br>Bags | Totals       |
|-----------------------------------|---|-------------------------|--------------|-------------------------|---------------------------|---------------------------|----------------------------|-------------------------|-------------------------|---------------|--------------|
| Percentage of Permit Holders *    | 3                                       | 30                      | 11 (17)      | 6 (8)                   | 18 (27)                   | 9 (14)                    | 8 (12)                     | 8 (12)                  | 5 (7)                   | 2 (3)         | 100          |
| Number of Permit Holders          | 10                                      | 103                     | 36           | 19                      | 61                        | 32                        | 28                         | 28                      | 17                      | 7             | 341          |
| Quantity Produced (bags)          | 0                                       | 0                       | 430          | 764                     | 4,340                     | 4,093                     | 5,486                      | 9,537                   | 12,254                  | 18,297        | 55,201       |
| Quantity Produced (dozens)        | 0                                       | 0                       | 48,944       | 85,824                  | 495,168                   | 462,210                   | 617,419                    | 1,088,236               | 1,431,161               | 2,121,116     | 6,350,078    |
| Percentage of production (dozens) |   |                         | 1            | 1                       | 8                         | 7                         | 10                         | 17                      | 23                      | 33            | 100          |
| Total Value (\$)                  |   |                         | \$282,081    | \$514,021               | \$2,862,778               | \$2,730,442               | \$3,682,213                | \$6,300,156             | \$7,873,037             | \$11,820,116  | \$36,064,844 |

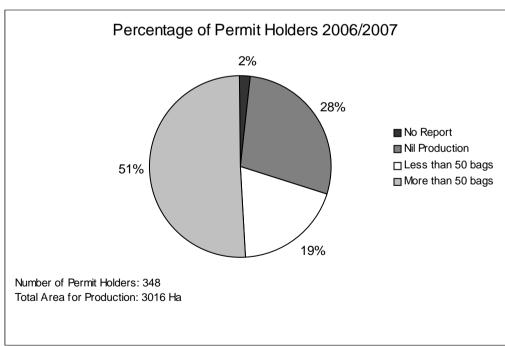
<sup>\*</sup> Number in brackets is the percentage of permit holders excluding nil production and reports not returned.

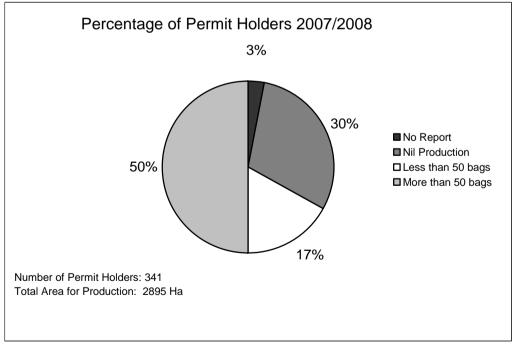
Please Note: Due to rounding effect there may be some small variances in bag quantities and \$ value.

Figure B: Percentage of Oyster Permit Holders by Production Range









**Table 9: Sydney Rock Oyster Sales by Estuary** 

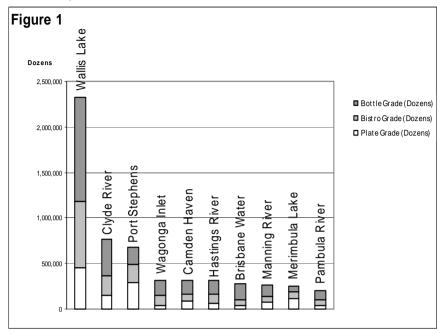
| Estuary          | Plate Grade |           |              | Bistro Grade |           |              | Bottle Grade |           |              | Total  |           |              |
|------------------|-------------|-----------|--------------|--------------|-----------|--------------|--------------|-----------|--------------|--------|-----------|--------------|
|                  | Bags        | Dozens    | Value (\$)   | Bags         | Dozens    | Value (\$)   | Bags         | Dozens    | Value (\$)   | Bags   | Dozens    | Value (\$)   |
| Nambucca River   | 322         | 32,181    | \$252,299    | 401          | 44,137    | \$266,146    | 268          | 34,789    | \$147,505    | 991    | 111,107   | \$665,950    |
| Macleay River    | 50          | 4,982     | \$39,059     | 116          | 12,762    | \$76,955     | 362          | 47,020    | \$199,365    | 528    | 64,764    | \$315,379    |
| Hastings River   | 323         | 32,253    | \$252,864    | 683          | 75,111    | \$452,919    | 920          | 119,559   | \$506,930    | 1,926  | 226,923   | \$1,212,713  |
| Camden Haven     | 785         | 78,450    | \$615,048    | 469          | 51,615    | \$311,238    | 662          | 86,030    | \$364,767    | 1,916  | 216,095   | \$1,291,053  |
| Manning River    | 239         | 23,911    | \$187,462    | 184          | 20,246    | \$122,083    | 205          | 26,666    | \$113,064    | 628    | 70,823    | \$422,609    |
| Wallis Lake      | 5,205       | 520,523   | \$4,080,900  | 7,417        | 815,855   | \$4,919,606  | 10,222       | 1,328,837 | \$5,634,269  | 22,844 | 2,665,215 | \$14,634,775 |
| Port Stephens    | 2,730       | 272,974   | \$2,140,116  | 2,048        | 225,323   | \$1,358,698  | 835          | 108,610   | \$460,506    | 5,613  | 606,907   | \$3,959,320  |
| Brisbane Water   | 348         | 34,765    | \$272,558    | 674          | 74,104    | \$446,847    | 1,102        | 143,295   | \$607,571    | 2,124  | 252,164   | \$1,326,976  |
| Hawkesbury River |             |           |              |              |           |              | 42           | 5,500     | \$23,320     | 42     | 5,500     | \$23,320     |
| Shoalhaven River | 140         | 13,976    | \$109,572    | 140          | 15,364    | \$92,645     | 80           | 10,423    | \$44,194     | 360    | 39,763    | \$246,411    |
| Crookhaven River | 350         | 35,012    | \$274,494    | 323          | 35,480    | \$213,944    | 438          | 56,942    | \$241,434    | 1,111  | 127,434   | \$729,872    |
| Clyde River      | 1,378       | 137,818   | \$1,080,493  | 2,165        | 238,164   | \$1,436,129  | 2,879        | 374,212   | \$1,586,659  | 6,422  | 750,194   | \$4,103,281  |
| Tuross Lake      | 231         | 23,130    | \$181,339    | 304          | 33,414    | \$201,486    | 203          | 26,409    | \$111,974    | 738    | 82,953    | \$494,799    |
| Wagonga Inlet    | 422         | 42,176    | \$330,660    | 954          | 104,917   | \$632,650    | 638          | 82,965    | \$351,772    | 2,014  | 230,058   | \$1,315,082  |
| Wapengo Lake     | 127         | 12,656    | \$99,223     | 370          | 40,696    | \$245,397    | 251          | 32,608    | \$138,258    | 748    | 85,960    | \$482,878    |
| Merimbula Lake   | 769         | 76,852    | \$602,520    | 436          | 47,927    | \$289,000    | 976          | 126,916   | \$538,124    | 2,181  | 251,695   | \$1,429,644  |
| Pambula River    | 405         | 40,472    | \$317,300    | 455          | 50,038    | \$301,729    | 696          | 90,416    | \$383,364    | 1,556  | 180,926   | \$1,002,393  |
| Wonboyn River    | 359         | 35,876    | \$281,268    | 158          | 17,427    | \$105,085    | 73           | 9,485     | \$40,216     | 590    | 62,788    | \$426,569    |
| **Others         | 1,234       | 123,422   | \$967,628    | 943          | 103,771   | \$625,739    | 705          | 91,616    | \$388,452    | 2,883  | 318,809   | \$1,981,822  |
| Totals           | 15,414      | 1,541,429 | \$12,084,803 | 18,239       | 2,006,351 | \$12,098,296 | 21,556       | 2,802,298 | \$11,881,744 | 55,215 | 6,350,078 | \$36,064,846 |

<sup>\*\*</sup>Others not named for confidentiality include Tweed River, Richmond River, Clarence River, Wooli Wooli River, Bellinger River, Hunter River, Botany Bay, Bermagui River & Nelson Lagoon.

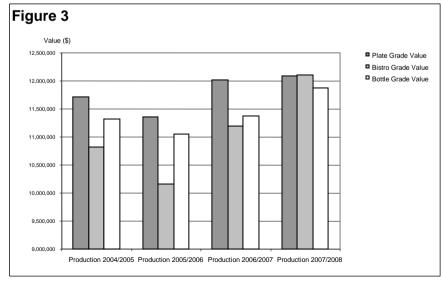
Please Note: Due to rounding effect there may be some small variances in bag quantities and \$ value.

### Figure C: Comparative Graphs: Sydney Rock Oyster (SRO) Production

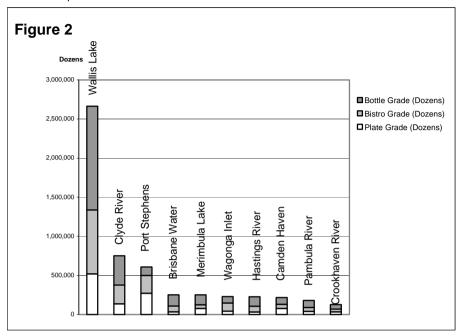
The ten most productive estuaries for the cultivation and sale of SRO in 2006/2007



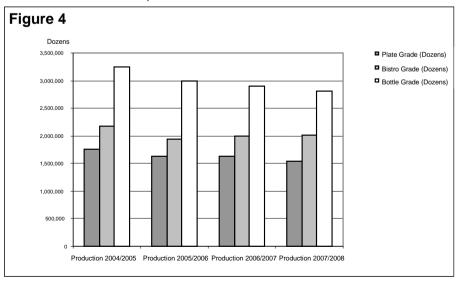
Value of plate, bistro and bottle/cocktail grade SRO production in 2004/2005, 2005/2006 and 2006/2007 compared to 2007/2008



The ten most productive estuaries for cultivation and sale of SRO in 2007/2008



The quantity of plate, bistro and bottle/cocktail grade SRO production in 2004/2005, 2005/2006 and 2006/2007 compared to 2007/2008



**Table 10: Pacific Oyster Sales from Port Stephens** 

|       | Grade 1 |         | Grade 2    |      | Grade 3 |            |      | Total  |            |       |         |             |
|-------|---------|---------|------------|------|---------|------------|------|--------|------------|-------|---------|-------------|
|       | Bags    | Dozens  | Value (\$) | Bags | Dozens  | Value (\$) | Bags | Dozens | Value (\$) | Bags  | Dozens  | Value (\$)  |
| Total | 1,603   | 121,817 | \$808,865  | 554  | 66,460  | \$368,853  | 183  | 27,398 | \$120,825  | 2,339 | 215,675 | \$1,298,544 |

**Table 11: Pacific Oyster Sales by Production Method** 

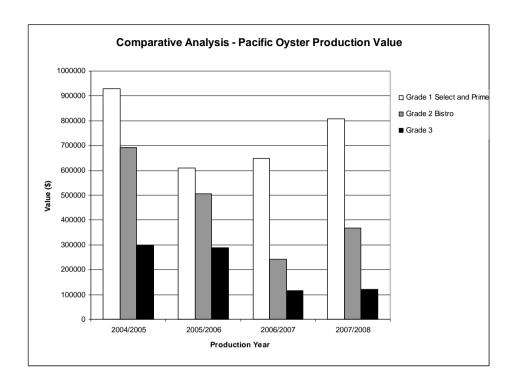
| Table 11. Facilio C | <b>J</b> 0 10 1 |         |            | - 1110011 |        |            |         |        |            |       |         |             |
|---------------------|-----------------|---------|------------|-----------|--------|------------|---------|--------|------------|-------|---------|-------------|
| Type of Cultivation | Grade 1         |         |            | Grade 2   |        |            | Grade 3 |        |            | Total |         |             |
|                     | Bags            | Dozens  | Value (\$) | Bags      | Dozens | Value (\$) | Bags    | Dozens | Value (\$) | Bags  | Dozens  | Value (\$)  |
| Baskets             | 522             | 39,637  | \$263,190  | 258       | 30,938 | \$171,706  | 53      | 7,917  | \$34,914   | 833   | 78,492  | \$469,810   |
| Long-line           | 743             | 56,485  | \$375,060  | 133       | 16,009 | \$88,850   | 74      | 11,118 | \$49,030   | 950   | 83,612  | \$512,940   |
| Stick               |                 |         |            | 2         | 250    | \$1,388    | 33      | 5,000  | \$22,050   | 35    | 5,250   | \$23,438    |
| Tray                | 338             | 25,695  | \$170,615  | 161       | 19,263 | \$106,910  | 22      | 3,363  | \$14,831   | 521   | 48,321  | \$292,356   |
| Total               | 1,603           | 121,817 | \$808,865  | 554       | 66,460 | \$368,853  | 183     | 27,398 | \$120,825  | 2,339 | 215,675 | \$1,298,544 |

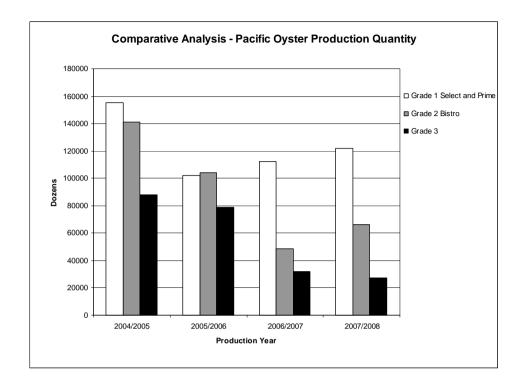
**Table 12: Pacific Oyster Sales by Market** 

| Market Description      | Grade 1 |         |            |      | Grade 2 |            |      | Grade 3 |            |       | Total   |             |  |
|-------------------------|---------|---------|------------|------|---------|------------|------|---------|------------|-------|---------|-------------|--|
|                         | Bags    | Dozens  | Value (\$) | Bags | Dozens  | Value (\$) | Bags | Dozens  | Value (\$) | Bags  | Dozens  | Value (\$)  |  |
| Interstate              | 324     | 24,602  | \$163,357  | 152  | 18,183  | \$100,916  | 24   | 3,608   | \$15,911   | 500   | 46,393  | \$280,184   |  |
| Local                   | 381     | 28,979  | \$192,421  | 149  | 17,880  | \$99,234   | 45   | 6,700   | \$29,547   | 575   | 53,559  | \$321,202   |  |
|                         |         |         |            |      |         |            |      |         |            |       |         |             |  |
| NSW (Other than Sydney) | 287     | 21,808  | \$144,805  | 137  | 16,442  | \$91,253   | 98   | 14,655  | \$64,629   | 522   | 52,905  | \$300,687   |  |
| Sydney                  | 611     | 46,428  | \$308,282  | 116  | 13,955  | \$77,450   | 16   | 2,435   | \$10,738   | 743   | 62,818  | \$396,470   |  |
| Total                   | 1,603   | 121,817 | \$808,865  | 554  | 66,460  | \$368,853  | 183  | 27,398  | \$120,825  | 2,340 | 215,675 | \$1,298,543 |  |

Please Note: Due to rounding effect there may be some small variances in bag quantities and \$ value.

Figure D: Comparative Graphs – Pacific Oyster Production





**Table 13: Spat Production Value by Cultivation Method** 

| Type of Cultivation     | Large Spat (\$) | Medium Spat (\$) | Small Spat (\$) | Total Value (\$) |
|-------------------------|-----------------|------------------|-----------------|------------------|
| Hatchery Single Seed    | \$28,200        | \$71,200         | \$336,400       | \$435,800        |
| Stick                   | \$271,150       | \$4,980          | \$40,440        | \$316,570        |
| Wild Caught Single Seed | \$652,015       | \$265,370        | \$227,400       | \$1,144,785      |
| Total Value             | \$951,365       | \$341,550        | \$604,240       | \$1,897,155      |

Note: Values include figures for Sydney rock oyster, Pacific oyster and flat oyster spat.

**Table 14: Spat Sales by Estuary** 

| Estuary        | Large Spat |            | Mediu      | m Spat     | Small      | Spat       | Total      |             |  |
|----------------|------------|------------|------------|------------|------------|------------|------------|-------------|--|
|                | Quantity   | Value (\$)  |  |
| Hastings River | 4,957,766  | \$368,960  | 8,533,000  | \$205,420  | 6,745,000  | \$204,900  | 20,235,766 | \$779,280   |  |
| Port Stephens  | 358,600    | \$57,600   | 7,710,000  | \$104,200  | 177,000    | \$40,440   | 8,245,600  | \$202,240   |  |
| **Others       | 2,802,170  | \$524,805  | 612,660    | \$31,930   | 14,027,600 | \$358,900  | 17,442,430 | \$915,635   |  |
| Total          | 8,118,536  | \$951,365  | 16,855,660 | \$341,550  | 20,949,600 | \$604,240  | 45,923,796 | \$1,897,155 |  |

<sup>\*</sup> Others not named for confidentiality reasons include: Tweed River, Clarence River, Wooli Wooli River, Bellinger River, Nambucca River, Macleay River, Camden Haven, Manning River, Wallis Lake, Hunter River, Shoalhaven River, Crookhaven River, Clyde River, Wagonga Inlet, Merimbula Lake & Nelson Lagoon.

#### **Appendix 1. Oyster Price and Weight Conversions**

For the purposes of this report the following estimates have been developed on data supplied by permit holders:

#### **Sydney Rock Oysters**

- 1 bag of Plate Grade Oysters = 100 dozen @ a Farm Gate Price of \$784.00 per bag.
- 1 bag of Bistro Grade Oysters = 110 dozen @ a Farm Gate Price of \$663.30 per bag.
- 1 bag of Bottle/Cocktail Grade Oysters = 130 dozen @ a Farm Gate Price of \$551.20 per bag.

#### **Pacific Oysters**

- 1 bag of Grade 1 (Select and Prime) Pacific Oysters = 76 dozen @ a Farm Gate Price of \$504.64 per bag.
- 1 bag of Grade 2 (Bistro) Pacific Oysters = 120 dozen @ a Farm Gate Price of \$666.00 per bag.
- 1 bag of Grade 3 (Mini) Pacific Oysters = 150 dozen @ a Farm Gate Price of \$661.50 per bag.

#### **Weight Conversions**

An approximate conversion to production by weight for Sydney rock oysters can be made at the rate of 14 bags to the tonne.